academicresearchJournals

Vol. 8(6), pp. 649-654, August 2020 DOI: 10.14662/ARJASR2020.037 Copy©right 2020 Author(s) retain the copyright of this article ISSN: 2360-7874 http://www.academicresearchjournals.org/ARJASR/Index.htm

Academic Research Journal of Agricultural Science and Research

Full Length Research

On Station Economic Analysis of Citronella Grass (*Cymbopogon winterianus*) Cultivation for herbal production: the case of Wondo Genet district, Southern Ethiopia

Guta Bukero, Zeyituna Abe and Muluken Philipos

Ethiopian Institute of Agricultural Research, WGARC, Agricultural Economics Research Process, P.O.Box, 198, Shashemene, Ethiopia. Corresponding author's E-mail: ggutabukero@gmail.com

Accepted 15 June 2020

Aromatic plants are plants that possess aromatic compounds, most of which are essential oils which are volatile at room temperature. They can be used as raw materials for extraction of essential oils which, in turn, are used in the flavor and fragrance industries, as well as the sources of spices, herbs, and other natural products such as traditional medicines, pharmaceuticals, cosmetics, botanical pesticides, insect repellents, herbal teas/drinks, etc. Aiming to this, Wondo genet agricultural research center (one of the centers of Ethiopian institute of agricultural research)is responsible in doing research, promoting and coordinating aromatic, medicinal and bio energy plants at national level including other research activities on soil and water, livestock, forestry, and other food crops. In Ethiopia; other than the traditional aspect, the scientific aspect of aromatic and medicinal plants is not well known and little has been done on their economic contribution to households. Therefore Wondo genet agricultural research center has been done cost-benefit analysis for a selected aromatic grass namely Cymbopogon winterianus at wondo genet experimental site. The selected plant was planted based on its recommended spacing at wondo genet experimental site and the required data was collected. For the analysis net return to land (birr/ha) was used as a parameter. The analysis shows that, the selected aromatic grass provides the net return of which is 80417.32 birr/ha at fresh bio mass price of 1 birr. The NPV and BCR for Nardos grass was found to be: 76,858.5 and 2.3 respectively.

Keywords: BCR, Benefit, Citronella grass/ Cymbopogon winterianus, Cost and NPV

Cite this article as: Guta B., Zeyituna A., Muluken P. (2020). On Station Economic Analysis of Citronella Grass (*Cymbopogon winterianus*) Cultivation for herbal production: the case of Wondo Genet district, Southern Ethiopia. Acad. Res. J. Agri. Sci. Res. 8(6): 649-654

INTRODUCTION

Aromatic plants are plants that possess aromatic compounds, most of which are essential oils which are volatile in room temperature. They have traditionally been used as raw materials for extraction of essential oils which, in turn, are used in the flavor and fragrance industries, as well as the sources of spices, herbs, and other natural products such as traditional medicines, pharmaceuticals, cosmetics, botanical pesticides, insect repellents, herbal teas/drinks, etc. And they are plants that possess odorous volatile substances which occur as essential oil, gum exudates, balsam and oleoresin in one or more parts, namely, root, wood, bark, stem, foliage, flower and fruit.

Benefits and world production of Cymbopogon winterianus

Cymbopogon Winterianus (Citronella grass): is an aromatic grass belonging to the family Gramineae and genus Cymbopogon. Citronella grass is a tufted perennial grass, the leaves of which on distillation give a yellowish –brown essential oil with citrus odor. Citronella oil serves as a starting material for the extraction of geraniol and citronellal which can be converted into aroma chemicals such as citronellol , hydroxy citronellol , synthetic menthol and esters of geraniol. These find extensive use in soap, perfumery, and flavoring industries throughout the world. Soaps, soap flakes, detergents, household cleansers, insecticides and other technical products are often perfumed exclusively with this oil.

Medicinal and Aromatic Plants World Market Trend

Generally, in the period 1991-2003, the reported average annual global exports of medicinal and aromatic plant material amounted on average to 467,000 tones, or approximately € 1.06 billion. The international trade was dominated by only a few countries: 80% of the worldwide imports were channeled to just 12 countries. Three international trade centers for botanicals could be recognized: the USA for North and South America, Hong Kong for Asia, and Germany for intra- European trade. Europe was responsible for one third of the annual global imports. Germany accounted for 12% of the total, and four other EU countries (France, Italy, the Unit United Kingdom and Spain) were among the major importers. In these countries, the raw material was mainly processed in each country's industry, and then sold as finished products either on the domestic market or exported (CBI market survey 2008; FAO, 2004). The leading suppliers were Germany, Poland, China and the USA.

OBJECTIVES

1. To identify the cost and revenue of Citronella grass (Cymbopogon winterianus).

2. To provide information on cost and revenue of Citronella grass (Cymbopogon winterianus).

Description of study area

The analysis was conducted at Wondo Genet agricultural Research Center which is one of the centers of Ethiopian institute of agricultural research and is found in SNNPRS, in Sidama zone wondo genet woreda. It is situated about 268km south of Addis Ababa and 14 km south east of Shashemene. Its geographical location and altitude ranges from 38° 37'13"-38° 38'20" East and 7° 5'23"-7° 5'52" North and 1760-1920 masl respectively. The center has been doing research activities on aromatic & medicinal plants and other crops, soil and water, livestock and forestry with focus on Aromatic and medicinal plants (Adugna *et al* 2010).

Methodology of the analysis

The study was conducted at Wondo Genet Agricultural Research Center (WGARC), Southern Nations, Nationalities and peoples region, Ethiopia in the Aromatic and Medicinal plants experimental field. Planting material used in the study was slip of *cymbopogon winterianus*. For the determination of production cost and benefit that would be obtained; the amount of labor cost for land clearing, plowing, watering and harvesting operations and cost of fertilizer and other material costs were recorded. In addition to this, yields per each harvest and overall total yields were recorded.

Data analysis

The data was analyzed by using simple cost accounting method. This analysis considers costs incurred and returns obtained during the economic life of the plant production. The analysis will help us to examine the economic contribution of Citronella grass (*Cymbopogon winterianus*). For this analysis net return to land (birr/ha), Net Present Value (NPV) and Benefit- Cost Ratio (BCR) was used for analysis (Guta et al., 2018).

To calculate total revenue (TR), total cost (TC), net present value (NPV), and Benefit cost ratio (BCR) the following formulas were used:

Total revenue (TR) TR=Q*P	(i)
Where: TR: Total Revenue Q: Total quantity of fresh herb in kg P: Selling price per kg o	f fresh herb

Total cost (TVC) TC= PC+MC+ CP+LC

Where: TVC= Total Variable cost PC= Plowing cost/first cost of plowing and harrowing MC= planting material cost CP= Land cleaning and leveling and cost of planting LC= Labor costs (labor cost of operation: watering, weeding and hoeing and harvesting).

NR=TR-TC

Where: NR: Net return TR and TC are total revenue and total cost of production Net Present Value (NPV) Net present value is simply the present worth of the cash flow stream.

RESULTS AND DISCUSSION

The fresh biomass yield of Citronella grass per hectare harvested for three (3) years is summarized in table 1 as follows.

Frequency	Nardos /Citronella grass biomass yield (in kg)		
1 st	2720		
2 nd	14500		
3 rd	18400		
4 th	15300		
5 th	16300		
6 th	17200		
7 th	9800		
8 th	7000		
9 th	16450		
10 th	14960		
11 th	6450		
12 th	9700		
Total	148,780 kg		

Table 1. Quantity and frequency of harvest for selected aromatic grass (per ha for 3 years)

Source: experimental field data, 2011-13

As indicated above, the bio mass of Citronella grass fluctuates i.e. it increases till 3rd harvest and decreases in the 4th harvest and again increases in the 5th harvest. The first harvesting time after planting for Citronella/Nardos grass was 3 months and the rest consecutive harvests were made after 2 months.

(ii)

(iii)

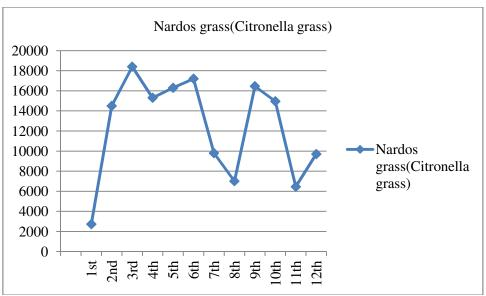
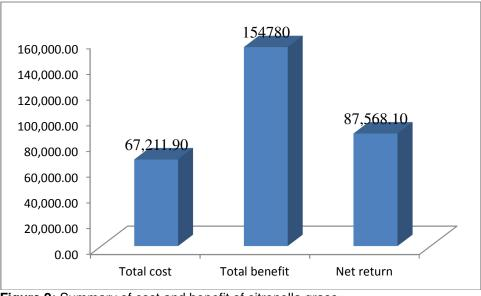
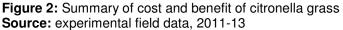


Figure 1: Quantity and Frequency of Harvests for Selected Aromatic Grasses **Source**: experimental field data, 2011-13





On the other hand, of the different costs of cultivating aromatic grasses weeding and hoeing cost share the largest production cost (on average 30% of the total production cost) in the case of Wondo Genet Agricultural research center. But this may vary from place to place depending on the severity of weed in the area.

Table 2. Returns of citronella grass in its individual economic life

		Citron	ella grass	
Item	year 1	Year2	Year 3	Total
Production in (kg)	67220	65410	22150	154780
Price/kg(in Birr) Total Revenue	1 67220	1 65410	1 22150	1 154780

1 USD = 17.5 ETB

Source: experimental field data, 2011-13

Table 3: Costs from cultivating Citronella grass

Particulars	Economic life (in years)			Sub total
	1	2	3	
Fixed cost:				
Rental value of a hectare of land @5000 Birr for one year for 3 years	5000	5000	5000	15000
Rental value of tractor @1700Birr/ha (For Plowing and disking)	1700			1700
material cost:				
Seedling cost @ 10 birr/kg @ 90kg/ha	900			900
Fertilizer cost @ 8.4 birr/kg @ 50kg/ha for 5 harvest for 1st year , 5 harvest for 2nd year and 5 harvest for 3rd year	2100	2100	2100	6300
Labor charge for:				
land preparation @ 14.7 birr/man-day @ 62 man-days/ha	911.4			911.4
seedling preparation and planting @14.7 birr/man-day @ 97 man-days/ha	1426			1426
Watering @ 14.7 birr/man-day @ 17 man-days/ha/single round for 15 round in 1st year, @14 man-days/ha/single round for 15 round in 2nd year and @ 7 man- days/ha/single round for 12 round in 3rd year	3748.5	3087	1234.8	8070.3
Weeding and hoeing @ 14.7 birr/man-day @16 man- days/ha/single round for 22 round in 1st year, @ 10 man- days/ha/single round for 13 round in 2nd year and @ 8 man-days/ha/single round for 15 round in 3rd year	5174.4	1911	1764	8849.4
Harvesting @ 14.7 birr/man-day @22 man-days/ha/single round for 5 round in 1st year, @36 man-days/ha/single round for 5 round in 2nd year and @ 40 man- days/ha/single round for 5 round in 3rd year	1617	2646	2940	7203
Fertilizer application @ 14.7 birr/man-day @14 man- days/ha/single round for 5 round in 1st year, 12 man- days/ha/single round for 5 round in 2nd year and 12 man- days/ha/single round for 5 round in 3rd year	1029	882	882	2793
Fertilizer application @ 14.7 birr/man-day @24 man- days/ha/single round for 5 round in 1st year, @24 man- days/ha/single round for 5 round in 2nd year and @24 man-days/ha/single round for 5 round in 3rd year	1764	1764	1764	5292
Total cost of herbage cultivation	25370.3	17390	15684.8	58,445.1
Miscellaneous costs (15%)	3805.5	2608.5	2352.7	8,766.8
Overall cost of herbage cultivation	29175.8	19998.5	18037.5	67,211.9

Items	Economic Life (in Years)			Total
	1	2	3	
Total fresh biomass yield Total value	67220 67220	65410 65410	22150 22150	154,780 154,780
Overall cost of herbage cultivation	29175.8	19998.5	18037.5	67,211.9
Net return from herbage cultivation Discounted total value	38044.1 61953.9	45411.5 55562.9	4112.5 17341.4	87,568.1 134,858.2
Discounted overall cost of herbage cultivation	21841.9	13957.9	12083.5	57,999.7
NPV BCR				76,858.5 2.3

Table 4: The Financial feasibility for Nardos / Citronella Grass

NB: - The fresh biomass price of Citronella grass is 1 birr/kg

CONCLUSIONS

Even if the price of this aromatic grass is not set by the market, at the current price production of aromatic and medicinal plant is profitable. The major production cost for this aromatic grass is weeding and hoeing but it may vary from place to place.

Though this aromatic grass is profitable, it may doesn't mean that it is economically viable. Because it is too difficult to study profitability comparison between this selected aromatic grass and major crops grown in the surrounding districts (i.e., wondo and wondo genet) because of price dynamism for those major crops due to their market existence.

ACKNOWLEDGEMENT

We would like to Acknowledge Wondogenet Agricultural Research Center Aromatic and Medicinal Research Program for its financial support. Next our deepest gratitude goes to our field assistant Sofonias Admasu and Gezahegn Erkeno for their unreserved contribution during data collection and recording in the period of cultivation.

REFERENCES

- Adugna N., Zenebe M., and Kefyalew L. (2010). February 2010 site characterization of Wondo genet agricultural research center.
- CBI market survey (2008). October 2008 The market for natural ingredients for Pharmaceuticals in the EU.
- Department of agriculture Directorate (2009).: Plant Production June 2009 Rosemary Production.
- Endashaw B. (2007). December 2007 Study on Actual Situation of Medicinal Plants in Ethiopia
- Joy, P.P., Thomas, J., Mathew, S., Jose, G. and Joseph, J. 2001. Aromatic plants. *Tropical Horticulture Vol. 2.* (eds. Bose, T.K., Kabir, J., Das, P. and Joy, P.P.). Naya Prokash, Calcutta, pp.633-733
- Lammia Sharmin, September 2004 Cultivation prospect of medicinal plants in Bangladesh: experiences from Natore
- Mahabir p. gupta, (2011). Perspectives of medicinal and aromatic plants and their products in the emerging globalization era Presented at the Expert Group Meeting on Priority Needs of Developing Countries in the Field of MAPS held in Trieste, Italy, 21 – 22 February 2011
- World health organization 2011 the world medicines situation traditional medicines: global Situation, issues and challenges